

TRENCH &ACCESS COVERS

· Preassembled: Customizable: Economical

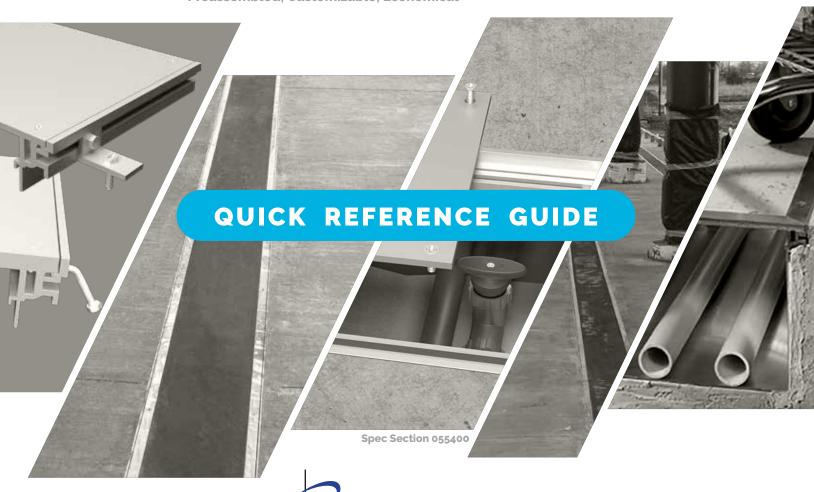


Providing entry into sub-floor utilities with minimal floor disruption

Scan for more:



halco us/ta



A CSW Industrials Company

BALCO

CERTIFIED ISO 9001Quality Management System




Balco, Inc. Wichita, Kansas 67219 316.945.9328 | 800.767.0082 balcousa.com

TRENCH & ACCESS COVERS



TRENCHES (LINEAR AND MULTI-PATHWAY OPENINGS)


ACCESS COVERS (SQUARE OPENINGS)



TSA Abrasive Infill CAST-IN/BLOCKOUT 4-36" | (\$ by linear foot) $\frac{1}{4}$ ", $\frac{3}{8}$ ", $\frac{1}{2}$ " plate thicknesses Liner optional



TSD Diamond Plate CAST-IN/BLOCKOUT 4-36" | (\$ by linear foot) 1/4", 3/8", 1/2" plate thicknesses Liner optional

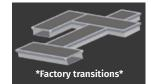


TSP Smooth Plate CAST-IN/BLOCKOUT 4-36 | (\$ by linear foot) 1¼", 3%", 1/2" plate thicknesses Liner optional




TST Tile Recessed Plate CAST-IN/BLOCKOUT 4-36" | (\$ by linear foot) 1/4", 3/8", 1/2" plate thicknesses Liner optional












Abrasive Infill CAST-IN/BLOCKOUT 4-36" | (\$ by unit) 1/4", 3/8", 1/2" plate thicknesses Liner optional



ACD Diamond Plate CAST-IN/BLOCKOUT 4-36" | (\$ by unit) $\frac{1}{4}$ ", $\frac{3}{8}$ ", $\frac{1}{2}$ " plate thicknesses Liner optional



ACP Smooth Plate CAST-IN/BLOCKOUT 4-36" | (\$ by unit) 1/4", 3/8", 1/2" plate thicknesses Liner optional



ACT **Tile Recessed Plate** CAST-IN/BLOCKOUT 4-36" | (\$ by unit) 1/4", 3/8", 1/2" plate thicknesses Liner optional



TRENCH LOADING CAPABILITIES

Width	PEDESTRIAN	GURNEY/BED X-RAY	PASSENGER CART FLOOR SWEEPER	SCISSOR LIFT		
4"	1⁄4" Plate	1⁄4" Plate	1⁄4" Plate	%" Plate		
6"	1⁄4" Plate	1⁄4" Plate	1⁄4" Plate	%" Plate		
8"	1⁄4" Plate	1⁄4" Plate	1⁄4" Plate	%" Plate		
10"	1⁄4" Plate	1⁄4" Plate	1⁄4" Plate	½" Plate		
12"	1⁄4" Plate	1⁄4" Plate	1⁄4" Plate	½" Plate		
14"	1⁄4" Plate	1⁄4" Plate	1⁄4" Plate	½" Plate		
16"	1⁄4" Plate	1⁄4" Plate	1⁄4" Plate	½" Plate		
18"	1⁄4" Plate	1⁄4" Plate	3/s" Plate	½" Plate		
20"	1⁄4" Plate	1⁄4" Plate	3/s" Plate	½" Plate		
22"	1⁄4" Plate	1⁄4" Plate	3/s" Plate	½" Plate		
24"	1⁄4" Plate	1⁄4" Plate	3⁄8" Plate	½" Plate		
26"	1⁄4" Plate	3⁄8" Plate	3⁄8" Plate	½" Plate		
28"	1⁄4" Plate	3/8" Plate	3⁄8" Plate	½" Plate		
30"	3/8" Plate	%" Plate	3/8" Plate	½" Plate		
32"	¾" Plate	%" Plate	3%" Plate	Contact Factory		
34"	3/8" Plate	%" Plate	3/8" Plate	Contact Factory		
36"	3/8" Plate	3⁄8" Plate	3/8" Plate	Contact Factory		

ACCESS LOADING CAPABILITIES

Width	PEDESTRIAN	GURNEY/BED X-RAY	PASSENGER CART FLOOR SWEEPER	SCISSOR LIFT
4"	1⁄4" Plate	1⁄4" Plate	1⁄4" Plate	3%" Plate
6"	1⁄4" Plate	1⁄4" Plate	1⁄4" Plate	%" Plate
8"	1⁄4" Plate	1⁄4" Plate	1⁄4" Plate	%" Plate
10"	1⁄4" Plate	1⁄4" Plate	1⁄4" Plate	½" Plate
12"	1⁄4" Plate	1⁄4" Plate	1⁄4" Plate	½" Plate
14"	1⁄4" Plate	1⁄4" Plate	1⁄4" Plate	½" Plate
16"	1⁄4" Plate	1⁄4" Plate	1⁄4" Plate	½" Plate
18"	1⁄4" Plate	1⁄4" Plate	3/8" Plate	½" Plate
20"	1⁄4" Plate	1/4" Plate	3/8" Plate	½" Plate
22"	1⁄4" Plate	1⁄4" Plate	3/8" Plate	½" Plate
24"	1⁄4" Plate	1/4" Plate	3/8" Plate	½" Plate
26"	1⁄4" Plate	¾" Plate	3/8" Plate	½" Plate
28"	1⁄4" Plate	3%" Plate	3/8" Plate	½" Plate
30"	3⁄8" Plate	¾" Plate	3/8" Plate	½" Plate
32"	3⁄8" Plate	%" Plate	3/8" Plate	Contact Factory
34"	3/8" Plate	3%" Plate	3/8" Plate	Contact Factory
36"	3⁄8" Plate	%" Plate	3/8" Plate	Contact Factory





EXPANSION JOINT **SYSTEMS**



ACOUSTICAL JOINTS AND PARTITION CLOSURES



FIRE



METACAULK® BARRIERS FIRESTOPPING



STAIR NOSINGS



MATS AND GRIDS



TRENCH AND ACCESS **COVERS**



ILLUMITREAD™ **EGRESS**