

DEARKING SPENSAIR JOINT SYSTEMS

1

Improving life safety and building integrity by providing structures with the flexibility to naturally shift and move

- Withstand loads up to Slow Vehicular*
- Weatherproof
- · Accommodate structural movement
 - *See Load Data sheet for details: balco.us/load



A CSW Industrials Company

CERTIFIED ISO 9001Quality Management System



Balco, Inc. Wichita, Kansas 67219 316.945.9328 | 800.767.0082 balcousa.com

DURASPAN PARKING & OPEN-AIR SYSTEMS

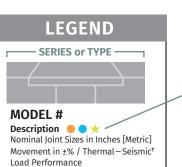


HPGRL

Corner

SBPL

Corner







DFHL

Corner

Corner



Corner

SWPQL

Corner

HDHP • **Heavy Duty Hinge Plate** 2-24" [50-600mm] ±50% to ±100% / Seismic Slow Vehicular




REHP •• **Rubber Encapsulated Hinged** Plate 2-7" [50-175mm] ±50% to ±100% / Seismic

Slow Vehicular



DFH •• **Surface Mount Hinge** 3-8" [75-200mm] ±50% / Seismic Slow Vehicular



HPGR •• **Recessed Steel Plate** 2-12"+ [50-300mm+] ±50% to ±100% / Seismic Slow Vehicular



SWPQ •• Recessed Blockout 2-8" [50-200mm] ±50% to ±100% / Seismic Slow Vehicular



SMPQL

Corner

Corner

SMPQ •• Surface Plate 2-16" [50-400mm] ±50% to ±100% / Seismic Slow Vehicular



Surface Mount 3-18" [75-450mm] ±50% to ±100% / Seismic Slow Vehicular



SBP • * Shallow Blockout 3-18" [75-450mm] ±50% to ±100% / Seismic Slow Vehicular



ESS • **Epoxy Santoprene Seal** 1-4" [25-100mm] ±50% / Seismic Slow Vehicular Watertight




RB • **Rubber Block Seal** 1.5-3.5" [38-90mm] Varied / Seismic HS-20 Vehicular Watertight



CS ●★ **CSL** Winged Multi-chambered Seal Corner 1.5-3.5" [38-90mm] Varied / Seismic Slow Vehicular Watertight




(WB) 1-24" [25-600mm] ±50% to ±100% / Seismic



Large Seismic Foam Seal 6-15" [150-375mm] ±25% / Seismic Watertight



BHFE Non Pre-compressed EVA Foam Seal 0.5-4" [13-100mm] ±25% / Seismic Slow Vehicular Watertight



BCSF-SL Pre-compressed Primary Foam Seal 0.5-6" [13-150mm] ±50% / Seismic Slow Vehicular Watertight

